Last Modified: 12-04-2024	6.11:8.1.0	Doc ID: RM1000000028UW8	
Model Year Start: 2023	Model: Prius Prime	Prod Date Range: [12/2022 -]
Title: SUPPLEMENTAL RESTRAINT S	SYSTEMS: AIRBAG SYSTEM:	: B00751A; Second Row Right Seat Be	elt Pretensioner

Deployment Control Circuit Resistance Below Threshold; 2023 - 2024 MY Prius Prius Prime [12/2022 -

DTC

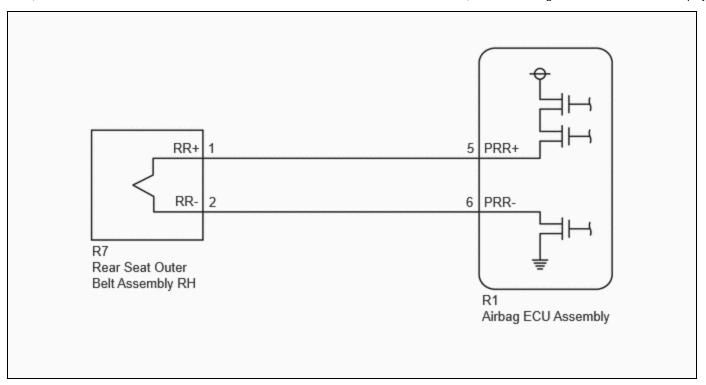
B00751A

Second Row Right Seat Belt Pretensioner Deployment Control Circuit Resistance
Below Threshold

DESCRIPTION

DTC NO.	DETECTION ITEM	DTC DETECTION CONDITION	TROUBLE AREA	WARNING INDICATE	DTC OUTPUT FROM	PRIORITY	TEST MODE / CHECK MODE
B00751A	Second Row Right Seat Belt Pretensioner Deployment Control Circuit Resistance Below Threshold	 The airbag ECU assembly detects a line short in the rear pretensioner squib RH circuit for 2 seconds during the primary check. Rear seat outer belt assembly RH malfunction Airbag ECU assembly malfunction 	 Harness or connector Rear seat outer belt assembly RH Airbag ECU assembly 	Comes on	SRS Airbag	Α	Applies to check mode

WIRING DIAGRAM



CAUTION / NOTICE / HINT

NOTICE:

• After the ignition switch is turned off, there may be a waiting time before disconnecting the negative (-) auxiliary battery terminal.

Click here NFO

HINT:

When disconnecting and reconnecting the auxiliary battery, there is an automatic learning function that completes learning when the respective system is used.

Click here NFO

• After replacing the airbag ECU assembly, refer to work procedure.

Click here NFO

HINT:

• To perform the simulation method, enter check mode (signal check) with the GTS.

Click here NFO

• Perform the simulation method while checking the Data List.

Click here NFO

PROCEDURE



Pre-procedure1

(a) Turn the ignition switch to ON, and wait for at least 60 seconds.

Procedure1

(b) Clear the DTCs stored in memory.

Body Electrical > SRS Airbag > Clear DTCs

Post-procedure1

(c) Turn the ignition switch off.



2. CHECK DTC

Pre-procedure1

(a) Turn the ignition switch to ON, and wait for at least 60 seconds.

Procedure1

(b) Check for DTCs.

Body Electrical > SRS Airbag > Trouble Codes

RESULT	PROCEED TO
B00751A is output	А
B00751A is not output	В

Post-procedure1

(c) None





3. CHECK CONNECTION OF CONNECTORS

Pre-procedure1

- (a) Turn the ignition switch off.
- (b) Disconnect the cable from the negative (-) auxiliary battery terminal, and wait for at least 60 seconds.

Procedure1

(c) Check that the connectors are properly connected to the rear seat outer belt assembly RH and airbag ECU assembly.

OK:

The connectors are properly connected.

Post-procedure1

(d) None

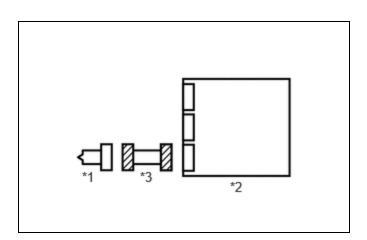




4. CHECK CONNECTORS

Pre-procedure1

(a) Disconnect the airbag ECU assembly connector.



*1	Rear Seat Outer Belt Assembly RH
*2	Airbag ECU Assembly
*3	Wire Harness

(b) Disconnect the rear seat outer belt assembly RH connector.

Procedure1

(c) Check that the terminals of the connectors are not deformed or damaged.

OK:

The terminals are not deformed or damaged.

(d) Check that the connectors are not loose, deformed or damaged.

OK:

The connector locking button is not disengaged, and the claw of the lock is not deformed or damaged.

Post-procedure1

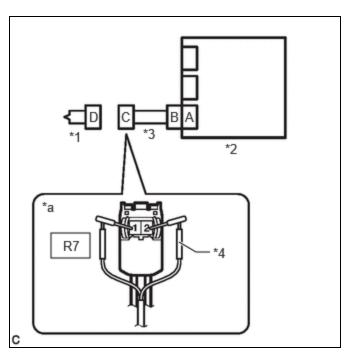
NG > REPAIR OR REPLACE HARNESS OR CONNECTOR



5. CLEAR DTC

Pre-procedure1

(a) Connect the airbag ECU assembly connector.



*1	Rear Seat Outer Belt Assembly RH
*2	Airbag ECU Assembly
*3	Wire Harness
*4	SST
*a	Front view of wire harness connector
та	(to Rear Seat Outer Belt Assembly RH)

(b) Connect SST (resistance: 2.1Ω) to connector C.

CAUTION:

Never connect the tester to the rear seat outer belt assembly RH for measurement, as this may lead to a serious injury due to pretensioner deployment.

NOTICE:

- Do not forcibly insert SST into the terminals of the connector when connecting SST.
- Insert SST straight into the terminals of the connector.

SST: 09843-18061

- (c) Connect the cable to the negative (-) auxiliary battery terminal, and wait for at least 2 seconds.
- (d) Turn the ignition switch to ON, and wait for at least 60 seconds.

Procedure1

(e) Clear the DTCs stored in memory.

Body Electrical > SRS Airbag > Clear DTCs

Post-procedure1

(f) Turn the ignition switch off.



6. CHECK REAR SEAT OUTER BELT ASSEMBLY RH

Pre-procedure1

(a) Turn the ignition switch to ON, and wait for at least 60 seconds.

Procedure1

(b) Check for DTCs.

Body Electrical > SRS Airbag > Trouble Codes

RESULT	PROCEED TO
B00751A is not output	А
B00751A is output	В

HINT:

Codes other than DTC B00751A may be output at this time, but they are not related to this check.

Post-procedure1

- (c) Turn the ignition switch off.
- (d) Disconnect the cable from the negative (-) auxiliary battery terminal, and wait for at least 60 seconds.
- (e) Disconnect SST from connector C.





7. CHECK HARNESS AND CONNECTOR

Pre-procedure1

(a) Disconnect the airbag ECU assembly connector.

Procedure1

(b) Measure the resistance according to the value(s) in the table below.

Standard Resistance:

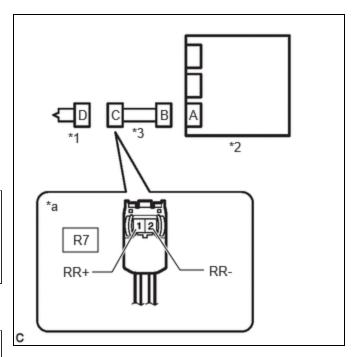


<u>Click Location & Routing(R7)</u> <u>Click Connector(R7)</u>

TESTER CONNECTION	CONDITION	SPECIFIED CONDITION	RESULT
R7-1 (RR+) - R7-2 (RR-)	Always	1 M Ω or higher	МΩ

Result:

PROCEED TO
ОК
NG



*1	Rear Seat Outer Belt Assembly RH
*2	Airbag ECU Assembly
*3	Wire Harness
*a	Front view of wire harness connector
	(to Rear Seat Outer Belt Assembly RH)

Post-procedure1

(c) None

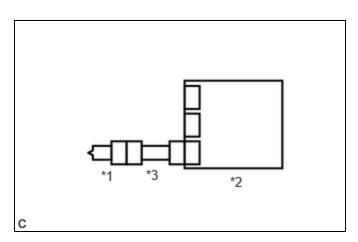
NG > REPAIR OR REPLACE HARNESS OR CONNECTOR



8. CLEAR DTC

Pre-procedure1

(a) Connect the airbag ECU assembly connector.



*1	Rear Seat Outer Belt Assembly RH
*2	Airbag ECU Assembly
*3	Wire Harness

- (b) Connect the rear seat outer belt assembly RH connector.
- (c) Connect the cable to the negative (-) auxiliary battery terminal, and wait for at least 2 seconds.
- (d) Turn the ignition switch to ON, and wait for at least 60 seconds.

Procedure1

(e) Clear the DTCs stored in memory.

Body Electrical > SRS Airbag > Clear DTCs

Post-procedure1

(f) Turn the ignition switch off.



9. CHECK DTC

Pre-procedure1

(a) Turn the ignition switch to ON, and wait for at least 60 seconds.

Procedure1

(b) Check for DTCs.

Body Electrical > SRS Airbag > Trouble Codes

RESULT	PROCEED TO
B00751A is not output	А
B00751A is output	В

HINT:

Codes other than DTC B00751A may be output at this time, but they are not related to this check.

Post-procedure1

(c) None







