Last Modified: 12-04-2024		11:8.1.0	Doc ID: RM100000029TOW		
Model Year Start: 202	23 <b>M</b> o	odel: Prius Prime	Prod Date Range: [12/2022 -	]	
Title: SEAT: FRONT SEATBACK HEATER (for Manual Seat): INSPECTION; 2023 - 2024 MY Prius Prius Prime					
[12/2022 - ]					

# **INSPECTION**

## **PROCEDURE**

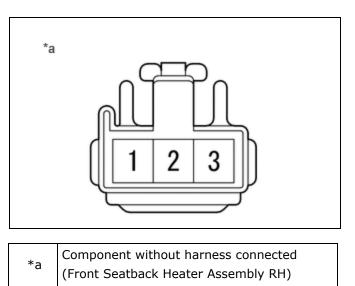
### 1. INSPECT FRONT SEATBACK HEATER ASSEMBLY RH (w/o Climate Control Seat System)

(a) Measure the resistance according to the value(s) in the table below.

Standard Resistance:

TESTER CONNECTION	CONDITION	SPECIFIED CONDITION	RESULT
1 - 3	Seat heater temperature 20°C (68°F)	3.096 to 3.784 Ω	Ω

If the result is not as specified, replace the front seatback heater assembly RH.



]

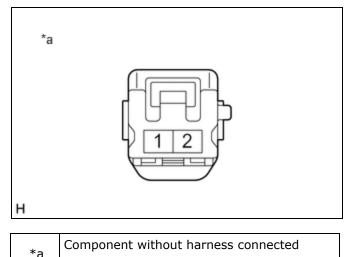
### 2. INSPECT FRONT SEATBACK HEATER ASSEMBLY RH (w/ Climate Control Seat System)

(a) Measure the resistance according to the value(s) in the table below.

Standard Resistance:

TESTER CONNECTION	CONDITION	SPECIFIED CONDITION	RESULT
1 - 2	Seat heater temperature 20°C (68°F)	3.096 to 3.784 Ω	Ω

If the result is not as specified, replace the front seatback heater assembly RH.



(Front Seatback Heater Assembly RH)


### 3. INSPECT FRONT SEATBACK HEATER ASSEMBLY LH

(a) Measure the resistance according to the value(s) in the table below.

Standard Resistance:

TESTER CONNECTION	CONDITION	SPECIFIED CONDITION	RESULT
1 - 3	Seat heater temperature 20°C (68°F)	3.096 to 3.784 Ω	Ω

If the result is not as specified, replace the front seatback heater assembly LH.



\*a Component without harness connected (Front Seatback Heater Assembly LH)

Ο ΤΟΥΟΤΑ