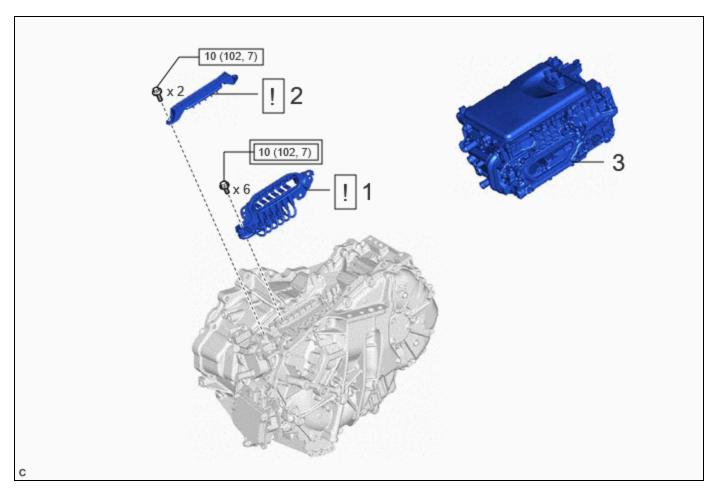
Last Modified: 12-04-2024	6.11:8.1.0	Doc ID: RM100000002BIRM					
Model Year Start: 2023	Model: Prius Prime	Prod Date Range: [03/2023 -]					
Title: PA10/PB10/PB12 (HYBRID TRANSMISSION / TRANSAXLE): MOTOR CABLE: INSTALLATION; 2023 - 2024 MY							
Prius Prius Prime [03/2023 -]							

INSTALLATION

CAUTION / NOTICE / HINT

COMPONENTS (INSTALLATION)



	PROCEDURE	PART NAME CODE	!		₩
1	MOTOR CABLE	G1148	INFO	-	-
2	TERMINAL CAP	82823M	INFO	-	-
3	INVERTER WITH CONVERTER ASSEMBLY	G9200	-	-	-

	Tightening torque for "Major areas involving basic vehicle performance such as moving/turning/stopping": N*m (kgf*cm, ft.*lbf)		N*m (kgf*cm, ft.*lbf): Specified torque
--	--	--	---

PROCEDURE

1. INSTALL MOTOR CABLE

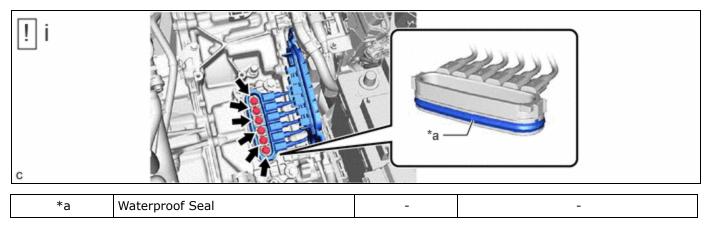
CAUTION:

Be sure to wear insulated gloves.



NOTICE:

- To prevent the threads from being damaged, temporarily tighten the 6 bolts by hand.
- Do not damage the terminals or hybrid vehicle transaxle assembly during installation.
- Keep the motor cable terminals and their installation area free from foreign matter, water, etc.
- Do not touch the waterproof seal or terminals of the motor cable.
- Make sure the waterproof seal is not cut or pinched during installation.



(1) Using an insulated tool, install the motor cable to the hybrid vehicle transaxle assembly with the 6 bolts.

Torque:

10 N·m {102 kgf·cm, 7 ft·lbf}

2. INSTALL TERMINAL CAP

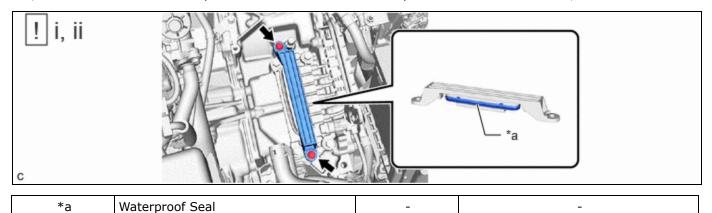
!

CAUTION:

Be sure to wear insulated gloves.

NOTICE:

- Keep the motor cable terminals and their installation area free from foreign matter, water, etc.
- Do not touch the waterproof seal of the terminal cap or terminals of the motor cable.
- Make sure the waterproof seal is not cut or pinched during installation.



- (1) Temporarily install the terminal cap to the hybrid vehicle transaxle assembly with the 2 bolts.
- (2) Tighten the 2 bolts to install the terminal cap.

Torque:

10 N·m {102 kgf·cm, 7 ft·lbf}

3. INSTALL INVERTER WITH CONVERTER ASSEMBLY

for HEV Model: Click here
for PHEV Model: Click here



